

- 1. Navigate to www.ifinancial.com and select Enroll in Online Banking and Additional Logins.
- 2. From the dropdown menu, select Already Enrolled? Setup your password here.

- 3. Enter your **Login ID**, provided by your bank representative or system administrator.
- 4. Click Submit.

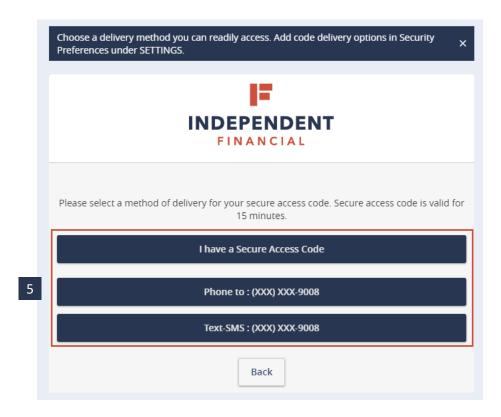


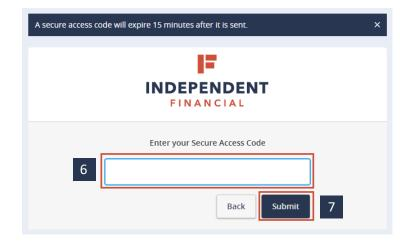




5. Select a method of delivery. Secure Access Codes will be sent via **Phone** call or **Text-SMS** message.

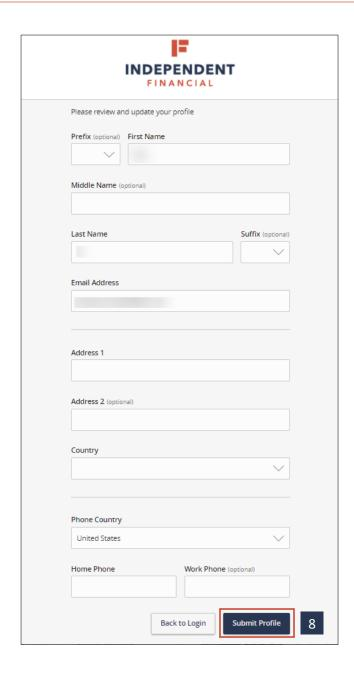
- Enter your 6 digit Secure Access Code.
 Note: Do not share this code with anyone.
 Independent Financial will never ask for this code.
- 7. Click Submit.





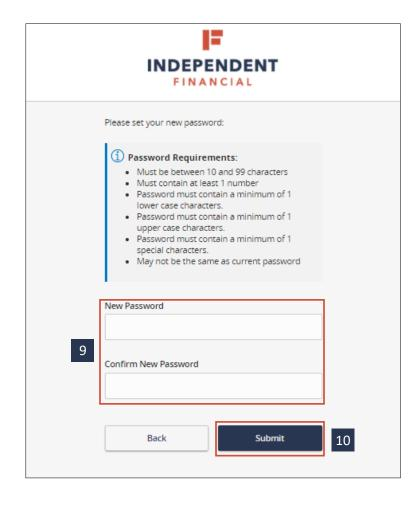


8. Review your personal information and click **Submit Profile**.





- 9. Create a password and re-enter to confirm.
- 10. Click Submit.





11. Review the Online Banking Agreement and click I Accept.

USER GUIDE: FIRST TIME LOGIN WITHOUT A TOKEN

